


1" DRIVE AIR IMPACT WRENCH



ROCKING DOG




PT801-8 \square 1" (with 8" anvil)

PT801-2 \square 1" (with 2" anvil)



TWIN HAMMER




PT819-6 \square 1" (with 6" anvil)

PT819 \square 1" (with 1" anvil)



ROCKING DOG




PT812-6 \square 1" (with 6" anvil)

PT812 \square 1" (with 1" anvil)



PIN CLUTCH



PT815-6 \square 1" (with 6" anvil)



ROCKING DOG




PT808-6 \square 1" (with 6" anvil)

PT808 \square 1" (with 1" anvil)



TWO HAMMER



PT800 \square 1" (with 1" anvil)

PT800-6 \square 1" (with 6" anvil)

MODEL NO.	MECHANISM	SQ. DRIVE	BOLT SIZE	SPEED RPM	MAX.TORQUE FT-LBS	Nm	AIR CONS. ℓ / min.	AIR INLET	HOSE SIZE	SOUND POWER / PRES. dBA	VIBRA. M/S ²	LENGTH MM	WEIGHT KG
PT801-8	ROCKING DOG	1"	45	2800	1600	2170	300	3/8"	1/2"	110	97	640	17.2
PT819-6	TWIN HAMMER	1"	38	4000	1500	2050	280	1/2"	3/4"	104	95	520	12.1
PT812-6	ROCKING DOG	1"	38	3600	1400	1900	300	1/2"	3/4"	110	99	580	13.0
PT815-6	PIN CLUTCH	1"	40	3900	1400	1900	300	3/8"	1/2"	107	96	570	12.5
PT808-6	ROCKING DOG	1"	38	3500	1200	1630	300	3/8"	1/2"	105	93	580	13.0
PT800	TWO HAMMER	1"	32	3000	900	1220	280	1/2"	1/2"	110	97	595	13.5